

The Premium Pocket Door Solution



Pocket Frame Systems

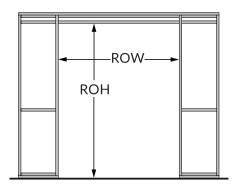
The CS Cavity Slider[™] is a practical solution for those areas where there is not enough space for a swinging door. In addition to its space saving attributes in restrooms, hallways and laundries, it can be used with confidence for architectural feature openings around your project.

- Structurally robust due to its construction from aluminum extrusions
- Easy to assemble and install
- Pocket frame accommodates 1-3/8" and 1-3/4" doors up to 4'0" x 8'0"
- Can be cut down to size on site
- Suitable for residential and commercial projects (meets Type 1 construction code without any combustible materials)

Rough Opening

DH = Door Height DW = Door Width

Dimension	Inches
RO Height	DH + 4-1/4"
RO Width Single	(DW x 2) + 2"
RO Width Bi-Parting	(DW x 4) + 2"



How to Order

1. Choose Size

Frames can be cut down on site so maximize size for each model:

Model	Max Door Size	
CSPDF2480	2/0 x 6/8	
CSPDF2880	2/4 x 6/8	
CSPDF3080	2/6 x 6/8	
CSPDF3280	2/8 x 6/8	
CSPDF3480	2/10 x 6/8	
CSPDF3680	3/0 x 6/8	
CSPDF2496	2/0 x 8/0	
CSPDF2896	2/4 x 8/0	
CSPDF3096	2/6 x 8/0	
CSPDF3296	2/8 x 8/0	
CSPDF3496	2/10 x 8/0	
CSPDF3696	3/0 x 8/0	
CSPDF4896	4/0 x 8/0	

2. Choose a Carriage Pack (one per door)

<u>Includes:</u> Carriages, mounting plates, T-Guide, fixing screws and adjusting wrench

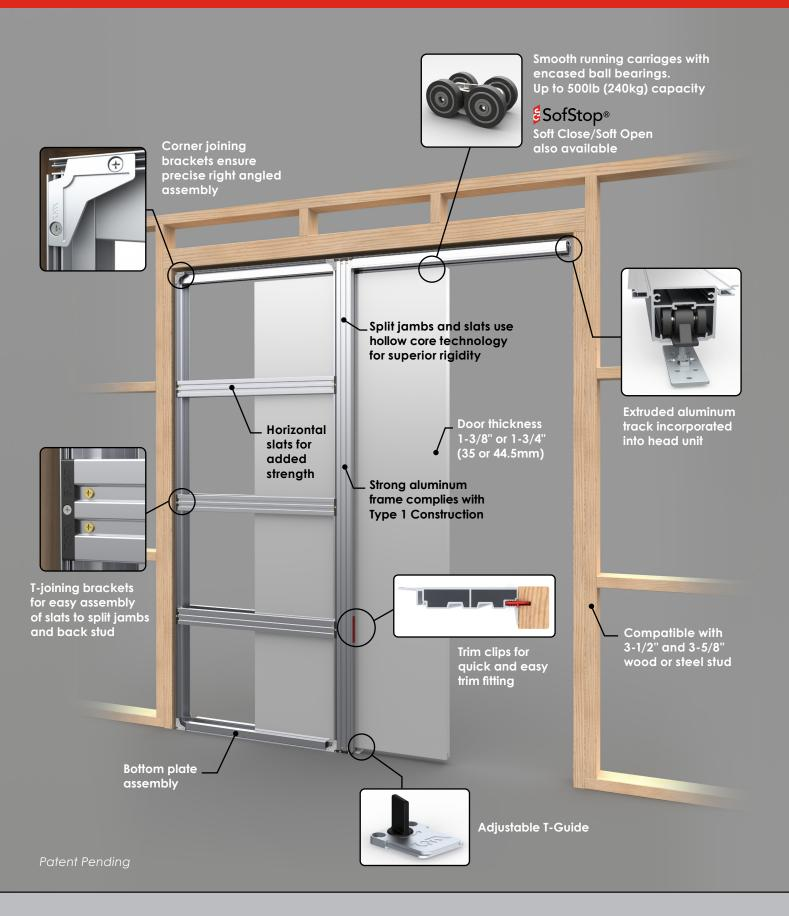
Standard	M6 (200 lb)	
	M8 (500 lb)	

SofStop®	Minimum Door Width		
Single Soft Close	Single	Bi-parting	
0-176 lb	25"	28"	
176-264 lb	28"	31"	

SofStop®	Minimum [Door Width	
Twin	Single	Bi-parting	
0-176 lb	33"	36"	

















Single or **Bi-Parting Units**



Maximum Door Weight



Easy Assembly

Quality Sliding Door Hardware

Standard CL200 Range

The CL200 is a durable range of sliding door hardware suitable for residential, commercial, and hospitality applications. Privacy handles incorporate a patented magnetic latching system*, ensuring a smooth locking action.

Design Features & Options

- Two face plate widths available
- Handles can be adjusted to suit doors from 1-3/8" to 1-1/2" or 1-5/8" to 1-3/4" thick
- Integrated snib button allows more space in the side pull
- Handles are not handed
- Easy to follow instructions







Oil Rubbed Bronze



Matte Black



Premium CL400 Magnetic

Available Special Order

Design Features & Options

- Configurations include Passage, Privacy, Bi-Parting and Key Locking
- Door slides flush back into the pocket
- Suits doors from 1-3/8" to 2-1/4" thick
- Available in a range of finishes
- Non-magnetic version available



Bright Chrome



Satin Chrome



Satin Nickel

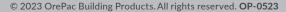


Oil Rubbed Bronze



Matte Black







^{*}Patent pending